Woodland Elementary School

Where Every Student succeeds in learning and life



Strategic Plan for 2018-19 through 2022-23

Katrina Miller, Principal Chris Phillips, Assistant Principal Nurit' Sexton, Assistant Principal

1730 Gibbs Shoals Road Greer, South Carolina 29650 864-355-0400

Greenville County Schools, Dr. Burke Royster, Superintendent

SCHOOL RENEWAL PLAN COVER PAGE

SCHOOL NAME: Woodland Elementary School

SCHOOL RENEWAL PLAN FOR YEARS 2018-19 through 2022-2023 (five years)

SCHOOL RENEWAL ANNUAL UPDATE FOR 2019-2020 (one year)

Required Signature Page

The school renewal plan, or annual update, includes elements required by the Early Childhood Development and Academic Assistance Act of 1993 (Act 135) (S.C. Code Ann. §59-139-10 et seq. (Supp. 2004)), the Education Accountability Act of 1998 (EAA) (S.C. Code Ann. §59-18-1300 et seq. (Supp. 2004)), and SBE Regulation 43-261. The signatures of the chairperson of the board of trustees, the superintendent, the principal, and the chairperson of the School Improvement Council, and the School Read to Succeed Literacy Leadership team lead are affirmation of active participation of key stakeholders and alignment with Act 135 and EAA requirements.

Assurances for the School Renewal Plans

The assurance pages following this page have been completed and the district superintendent's and school principal's signature below attests that the school/district complies with all applicable assurances requirements including ACT 135 assurance pages.

SUPERINTENDENT WBule Royate Dr. W. Burke Royster PRINTED NAME SIGNATURE DATE PRINCIPAL Katrina Miller PRINTED NAME CHAIRPERSON, BOARD OF TRUSTEES Mr. Charles J. Saylors DATE PRINTED NAME SIGNATURE CHAIRPERSON, SCHOOL IMPROVEMENT COUNCIL Frances Stone amago PRINTED NAME SIGNATURE SCHOOL READ TO SUCCEED LITERACY LEADERSHIP TEAM LEAD Corley Lollis PRINTED NAME SIGNATURE

SCHOOL ADDRESS: 1730 Glibbs Shoels Road, Greer, SC 29650

SCHOOL TELEPHONE: (864) 355-0400

PRINCIPAL E-MAIL ADDRESS: kymiller@greenville.k12.sc.us

Stakeholder Involvement for School Renewal

Position Name

1. Principal Katrina Miller

2. Teacher Christina Strickland

3. Parent/Guardian Jerilin Jackson

4. Community Member Linda Fultz

5. Paraprofessional Jodi Sackett

6. School Improvement Council Member Frances Stone

7. Read to Succeed Reading Coach Corley Lollis

8. School Read To Succeed Literacy Leadership Team Lead Corley Lollis

9. School Read To Succeed Literacy Leadership Team Member Marjan Schoettelkotte

OTHERS (May include school board members, district or school administrators, students, PTO members, agency representatives, university partners, Head Start representatives, First Step representatives, etc.)

10. Instructional Coach Jennifer Dixon

11. Assistant Principal Christine Phillips

12. Assistant Principal Nurit' Sexton

^{**} Must include the School Literacy Leadership Team for Read to Succeed

		ildhood Development and Academic Assistance Act (Act 135) Assurances le Ann §59-139-10 et seq. (Supp. 2004))
© 0	Yes No N/A	Academic Assistance, PreK-3 The school makes special efforts to assist children in PreK-3 who demonstrate a need for extra or alternative instructional attention (e.g., after-school homework help centers, individual tutoring, and group remediation).
© 0 0	Yes No N/A	Academic Assistance, Grades 4–12 The school makes special efforts to assist children in grades 4–12 who demonstrate a need for extra or alternative instructional attention (e.g., after-school homework help centers, individual tutoring, and group remediation).
0	Yes No N/A	Parent Involvement The school encourages and assists parents in becoming more involved in their children's education. Some examples of parental involvement initiatives include making special efforts to meet with parents at times more convenient for them; providing parents with their child's individual test results and an interpretation of the results; providing parents with information on the district's curriculum and assessment program; providing frequent, two way communication between home and school; providing parents an opportunity to participate on decision making groups; designating space in schools for parents to access educational resource materials; including parent involvement expectations as part of the principal's and superintendent's evaluations; and providing parents with information pertaining to expectations held for them by the school system, such as ensuring attendance and punctuality of their children.
© O	Yes No N/A	Staff Development The school provides staff development training for teachers and administrators in the teaching techniques and strategies needed to implement the school/district plan for the improvement of student academic performance. The staff development program reflects requirements of Act 135, the EAA, and the National Staff Development Council's revised Standards for Staff Development.
© O	Yes No N/A	Technology The school integrates technology into professional development, curriculum development, and classroom instruction to improve teaching and learning.
© 0	Yes No N/A	Innovation The school uses innovation funds for innovative activities to improve student learning and accelerate the performance of all students.
© 	Yes No N/A	Collaboration The school (regardless of the grades served) collaborates with health and human services agencies (e.g., county health departments, social services departments, mental health departments, First Steps, and the family court system).
0	Yes No N/A	Developmental Screening The school ensures that the young child receives all services necessary for growth and development. Instruments are used to assess physical, social, emotional, linguistic, and cognitive developmental levels. This program normally is appropriate at primary and elementary schools, although screening efforts could take place at any location.
•	Yes	Half-Day Child Development The school provides half-day child development programs for four-year-olds (some districts fund

0	No N/A	full-day programs). The programs usually function at primary and elementary schools. However, they may be housed at locations with other grade levels or completely separate from schools.
0 0	Yes No N/A	Developmentally Appropriate Curriculum for PreK-3 The school ensures that the scope and sequence of the curriculum for PreK-3 are appropriate for the maturation levels of students. Instructional practices accommodate individual differences in maturation level and take into account the student's social and cultural context.
⊙○○	Yes No N/A	Parenting and Family Literacy The school provides a four component program that integrates all of the following activities: interactive literacy activities between parents and their children (Interactive Literacy Activities); training for parents regarding how to be the primary teachers for their children and how to be full partners in the education of their children (parenting skills for adults, parent education); parent literacy training that leads to economic self-sufficiency (adult education); and an age-appropriate education to prepare children for success in school and life experiences (early childhood education). Family Literacy is not grade specific, but is generally most appropriate for parents of children at the primary and elementary school levels and below as well as for secondary school students who are parents. Family Literacy program goals are to strengthen parental involvement in the learning process of preschool children ages birth through five years; to promote school readiness of preschool children; to offer parents special opportunities to improve their literacy skills and education; to provide parents a chance to recover from dropping out of school; and to identify potential developmental delays in preschool children by offering developmental screening.
000	Yes No N/A	Recruitment The district makes special and intensive efforts to recruit and give priority to serving those parents or guardians of children, ages birth through five years, who are considered at-risk of school failure. "At-risk children are defined as those whose school readiness is jeopardized by any of, but not limited to, the following personal or family situation(s): parent without a high school graduation or equivalency, poverty, limited English proficiency, significant developmental delays, instability or inadequate basic capacity within the home and/or family, poor health (physical, mental, emotional) and/or child abuse and neglect.
0	Yes No N/A	Coordination of Act 135 Initiatives with Other Federal, State, and District Programs The district ensures as much program effectiveness as possible by developing a district- wide/school-wide coordinated effort among all programs and funding. Act 135 initiatives are coordinated with programs such as Head Start, First Steps, Title I, and programs for students with disabilities.

Table of Contents

Section	Page Number
Introduction	7
Executive Summary	9
School Profile	11
Mission, Vision, Beliefs	19
Data Analysis and Needs Assessment	28
Action Plan	41



INTRODUCTION

In the fall of 2017, in coordination with Greenville County School District, Woodland Elementary School began the development of a new strategic education plan for the five year period 2018-2023. The Woodland Elementary School Strategic Plan has been developed yearly to guide our actions and document the changes and progress our school has made in improving student achievement. It is our belief that the plan provides a vehicle for developing capacity, self-assessment, communication, and accountability that will lead to substantive school improvement. Each year our plan is updated and revised as necessary. Staff members, SIC members and PTA members are given the opportunity for input and kept informed of our progress.

The process for 2018-2023 began by gathering information about our staff, students, parents and community through surveys and discussion meetings where input from others was received. Our Leader in Me system of Shared Leadership Teams became our AdvancEd Committees who met and provided feedback and updates to our portfolio and strategic plan process.

Upon reviewing our plan, our staff observed that we were striving for high academic achievement. Our school maintains high quality in all areas of operations. During the process of the self-study we made several important goals to continue throughout the coming years:

- Review our mission, vision and belief statements annually and revise if needed.
- Use the strategic plan to guide us in professional development and instructional focus. Incorporate successful strategies into our daily operating plan, eliminating the unsuccessful strategies.
- Continue to analyze our student data to drive the direction of our action plan.

Listed below are our Shared Leadership and Strategic Planning Teams:

Executive	Introduction	School Profile	Professional
Summary			Development
Student Leader SLT	Parent and	Parent and Curriculum &	
L. Ackerman	Community SLT	Integration/	S. Kirton
N. Swindal	A. Watts	Staff Collaborations	E. All
S. Odom	N. Rader	SLT	C. Rouse
C. Sever	L. Earley	A. Higginbotham	K. Laird-Arnold
C. Emus	T. Franklin	M. Norsworthy	A. Raines
A. Dilling	B. Manley	K. Amick	C. Barnhill
C. Tate	J. DeMatteo	S. Lehere	K. Walsh
N. Rodriguez	S. Malloch	D. Worth	P. Lipsey
W. Reeve	D. Daniels	M. Hill	S Vance
		M. Currey	J. Dixon
		R. Chaffee	N. Sexton
		C. Crocker	L. Gillespie
		S. Troyan	K. Miller
		K. McClain	C. Phillips
		JJ Roper	
		C. Strickland	
		A. Cloer	
		P. Hill	

Challenges	Teacher and Administrator Quality	Action Plan	School Climate
Events SLT	All Staff	Admin Team	Goal Tracking SLT
C. Klessens		Staff	A. Butler
B. Buckley			M. Schoettelkotte
K. Schultz			M. Pitts
A. Hanson			L. Fabian
J. Hardy			L. Allred
S. Vance			M. Donaldson
C. Lollis			C. Crawford
K. Ennis			C. Parker
P. Lowery			B. Miller

In the spring of 2019, in coordination with Greenville County School District, Woodland Elementary School reviewed and updated the school strategic plan.

Executive Summary

Student Achievement

Woodland Elementary has maintained a high level of achievement on the SC Ready ELA and Math assessments as well as the SC PASS Science and Social Studies assessments for the past two years. Scoring above the Greenville County School District and State of South Carolina averages, Woodland received an "Excellent Report Card Rating" for 2012, 2013, 2015, and 2018. (Report card ratings did not occur in 2016 or 2017.) Woodland also received the Palmetto Gold Award for Student Performance for the years 2009-2015. Additionally, student achievement is demonstrated by the performance of students in our Beta Club. Woodland Elementary received the BETA Club "School of Distinction Award" for 2014-2018 and "Outstanding Leadership School" for 2019 in addition to being honored as a SC State Winner and National Winner at the Junior BETA Club Conventions in 2014-2019.

Teacher and Administrator Quality

Woodland's faculty and staff continue to pursue strategies and "best practices" that promote achievement for all students. To this end, our goal has been to increase the knowledge and expertise of our teachers in the implementation of Balanced Literacy. Over the past four years, our staff received training in using Fountas and Pinnell Guided Reading and the implementation of the Greenville County School District's ELA Framework. Teachers have also received training in the integration of technology through Discovery Education and district training in one-to-one technology in grades three through five. All of Woodland's teachers are highly qualified. Fifty-one percent have master's degrees, eighteen percent have master's plus thirty and ten percent are Nationally Board certified. Teacher quality is enhanced by the planning done in grade levels where beginning teachers are supported and veteran teachers receive new strategies and ideas. Woodland teachers and administrators are very dedicated and work diligently to prepare students in all areas of life.

School Climate

Woodland strives to be a place where "every leader succeeds in learning and life." With this goal, our faculty and staff continue to provide a safe school and an effective learning environment. More than anything, the adoption of *Leader in Me* has created a school climate with a student–centered environment. Our staff and students have embraced the *Leader in Me* process for developing leadership in teachers and students. *Leader in Me* is based on *The Seven Habits of Happy Kids* by Stephen Covey. Students are given many opportunities to grow in leadership, which is reflected in an overall optimistic and

confident atmosphere at our school. Our school climate is also affected by parent and community participation in classrooms and student activities. In order to maintain our positive ratings in the school climate category, we will improve stakeholder communication through our new electronic sign, continue to involve parents and community members in school events, and investigate the possibility of a radio program for parents in the car line. We also want to investigate better translation practices in the form of electronic equipment and partners who speak English helping those who do not. It is vital that we ensure that all parents know about the high quality of learning opportunities available to their children here at Woodland.

Challenges

Woodland is met with the following challenges in order to meet our students' learning needs:

- Continue to implement South Carolina State Standards
- Continue to research strategies to assist ESOL students
- Continue to implement differentiated strategies to assist low achieving students
- Continue to improve Professional Learning Communities
- Continue to provide more time, equipment and space for training teachers and students in the use of technology
- Continue to build and maintain participation in Before School Tutoring
- Continue to implement the ELA Framework in all classrooms

Awards and Honors

- Excellent Report Card Rating for 2009-2016; 2018
- Leader in Me Lighthouse School 2014-2019
- Achieved *The Leader in Me* "Lighthouse "Status 2017; renewal 2019
- Leader in Me Symposium Site 2016, 2017
- Palmetto Gold Award for Student Performance 2009-2015
- Palmetto Gold Award for Closing the Gap 2011-2012
- Palmetto Silver Award for Closing the Gap 2009-2014
- Safe School Award
- 47 Teachers with a Master's degree or higher
- United Way Awards
- PTA Parent Involvement Award
- South Carolina Winner "Read for the Record"
- Teacher-awarded grants
- 16 National Board Teachers
- District Support Person of the Year 2018 Cafeteria Manager: Mary Buie
- Fully accredited by AdvancED Accreditation Commission

School Profile

Woodland Elementary School is fully accredited by the AdvancED Accreditation Commission and serves 1095 students in grades pre-kindergarten through fifth from a variety of cultural backgrounds. We are the largest elementary school in our district and currently have the third largest ESOL population. Each member of our professional teaching staff is highly qualified. Our staff of 93 members is led by Principal Katrina Miller and Assistant Principals Chris Phillips and Nurit' Sexton. Seventeen of our teachers are National Board Certified and forty-two hold master's degrees or higher. Our teachers work diligently to provide learning experiences that engage students in creative, rigorous, standards-based learning activities that enable them to achieve to their highest potential. Woodland continues to promote student achievement in all areas of the curriculum. We have enhanced and updated our technology school-wide with the addition of teacher laptops, Promethean Boards, student Chrome Books and student iPads.

We are extremely proud of the progress we have made in student achievement and are most appreciative of the hard work of our teachers, staff, students, and their parents. Looking forward, our challenge is to refine our implementation of effective strategies that will sustain our progress and meet individual needs as we continue to move student achievement forward. Our Parent-Teacher Association (PTA) and School Improvement Council (SIC) are involved in key aspects of Woodland. They continually explore improved ways to recruit and retain parents and volunteers. We believe that utilizing the skills, talents, and training of our parents and volunteers further enhances our total school program effectiveness. The financial support, commitment to volunteer hours, and creative problem solving abilities of our community partners enables us to enjoy access to opportunities that would not be possible otherwise. Woodland Elementary School envisions our families, staff, and community working together to help our children succeed. This is a shared responsibility. We are committed to exploring and developing new strategies for our community, which will help our staff and children meet the challenges of a fast-paced, ever-changing world. Recognizing that parental involvement is one of the greatest contributions to student success in school, we will continue our Literacy Nights, Parent Workshops, Parent Nights, Goodies for Grands, Muffins for Mom, Donuts for Dad, and Leadership Nights. The use of Student-Led Conferences provides an opportunity for increased parent participation and communication. We will continue to clearly articulate the partnership structure for our school. Then our partners' efforts will directly impact our students' success in school and life.

As a school family, we share a vision and belief that every child can achieve to their maximum potential if provided opportunities, support, encouragement, and love. We remain committed to that end.

School Personnel

During the 2018-19 school year, the staff of Woodland Elementary included:

- 1 principal
- 2 assistant principals
- 1 instructional coach
- 46 regular classroom teachers
- 1 full time and 3 part time reading interventionists (RTI)
- 1 part time literacy coach
- 6 kindergarten teaching assistants
- 5 full time (2 self-contained, 3 resource)
- 4 special education aides
- 2 full time and 1 part time ESOL teachers
- 1 full time and 1 part time speech therapists
- 1 part time occupational therapist
- 1 full time and 1 part time gifted/talented education teachers
- 3 full time and 3 part time related arts teachers (art, music, physical education)
- 1 full time and 1 part time computer technology manager
- 2 full time media specialist
- 1 full time media clerk
- 2 full time guidance counselor
- 1 attendance clerk
- 1 secretary
- 1 full time and 1 part time nurses
- 1 mental health counselor
- 1 part time psychologist
- 2 full time office clerks
- 1 plant engineer
- 7 custodial workers
- 1 food service manager and 7 food service workers

Faculty ethnicity and gender:

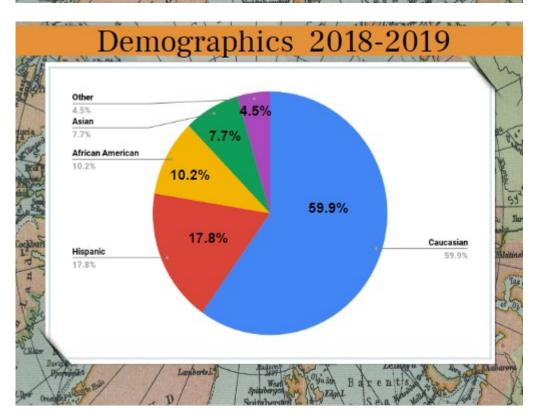
- 71 Caucasian educators
- 2 African Americans educators
- 1 Hispanic educators
- 66 female educators
- 5 male educators

Faculty years of experience and levels of education:

- 15 educators with 1-5 years of experience
- 9 educators with 6-10 years of experience
- 15 educators with 11-15 years of experience
- 11 educators with 16-20 years of experience
- 8 educators with 21-25 years of experience
- 5 educators with 26-30 years of experience
- 4 educators with 31 years of experience or more
- 21 educators with a bachelor's degree
- 34 educators with a master's degree
- 12 educators with a master's degree plus 30

Student Population

	K3/ K4	К5	1 st	2 nd	3 rd	4 th	5 th	Total	% n=1081
EDSC	-	-	-	-	2	2	3	7	0.6%
LDR/Speech	-	9	18	20	20	16	29	112	10.3%
Gifted & Talented	-	-	-	-	34	47	69	150	13.9%
ESOL	-	37	33	26	28	27	55	206	19.1%
Pre-school/ mentors	11	-	-	-	-	-	-	11	1.0%
Free & Reduced	0	56	71	63	66	60	91	407	37.7%



Special Programs

"What does instruction look like at Woodland?" Our major academic and behavioral features:

School Focus	Educational Model	Description
Student Achievement: Language Arts	Balanced Literacy	Balanced Literacy is a model for teaching children in a student-centered classroom, based on the research of Marie Clay, Irene Fountas, and Gay Su Pinnell. Daily, children read and write independently and in a variety of group settings. Balanced Literacy classrooms focus on different types of reading experiences: read-aloud, shared reading, guided reading, reading conferences, and independent reading. Students also participate in shared and individual writing activities each day. The types of writing experiences include shared writing, interactive writing, guided writing, writing conferences and independent writing.
Student Achievement: Language Arts	Fountas and Pinnell Guided Reading Groups (Balanced Literacy Format)	During this part of Balanced Literacy, the teacher works with small groups of children who have similar reading needs and introduces new books carefully chosen to match the instructional levels of students. Readers are carefully prepared when being introduced to a new text, and various strategies are explicitly taught. Ongoing observation and assessment help to inform instruction and grouping of students is flexible and may be changed often.
Student Achievement: Reading	Response to Intervention	In its fifth year at Woodland, RTI is taught in first grade by one reading interventionist and in kindergarten by classroom teachers. Students who qualify in Grades 3, 4 and 5 receive intense and specific instruction. A district curriculum and training are followed by our school interventionists. Fastbridge is used to monitor the progress of students. Our administration and teachers meet monthly to track student progress.
Student Achievement: English Language Arts	ESOL	Woodland's ESOL program groups students according to language fluency levels and/or grade levels where they receive academic assistance from ESOL personnel in addition to regular classroom instruction. ESOL teachers collaborate with the mainstream teachers to teach language and skills that support children in the regular program.

	1	
Student Achievement: Mathematics	Go Math!	Go Math! is an interactive math curriculum designed to capitalize on the key concepts that foster children's mathematical confidence and competencies. Students analyze data, see patterns, explore math relationships, and communicate their thinking to the teacher and one another.
Student Achievement: Math Intervention	Reflex Math	Reflex Math, a computer program for grades 1-5, helps students of all ability levels to develop fluency with their basic facts in addition, subtraction, multiplication and division. Students may use the program at school and at home.
Student Achievement: Support	Assistance Team	Woodland's Assistance Teams consist of parents and school staff who work together to help students having difficulties with academics, communication and behaviors. They facilitate the process of ensuring that students receive special services and support when needed. Teachers may refer a student to the A-Team in order to receive feedback for new strategies. Further testing and placement decisions are also decided in conjunction with the students' parents.
School Climate: Character Education	Leader in Me	Woodland's faculty and staff believe in supporting all students in the rise to their potential by providing many opportunities for students to develop their leadership abilities. From classroom leaders to welcome leaders, we have implemented many leadership roles for our students. All of our efforts culminate with a "Leadership Day" which will be open to parents and community.
School Climate: Character Education	Red Ribbon Week	Red Ribbon Week is a nationally recognized program that encourages students to develop healthy attitudes about drugs and alcohol. Sponsored by the Greenville Family Partnership, the program emphasizes the building of character by staying drug and alcohol free. School activities include special assemblies, collecting canned goods, and wearing red. WES sponsors a special "Hat Day" with benefits going to Greenville Family Partnership.

School Climate: Character Education	Wildcat Warriors (Students from Riverside High School)	Wildcat Warriors is a school based mentoring program that matches students or classes with a volunteer from the Service Learning Program at a nearby high school. Volunteers visit the students during the school day and participate in a variety of activities (helping with classwork, reading, educational computer activities). Students are chosen based on information given by teachers, parents and school counselor.
School Climate: Extracurricular Program	Art Club	Woodland 's Honors Art Club is for 3 rd – 5 th graders who have a strong interest in the visual arts, exceptional talent, and are self-motivated to <i>focus</i> on creating art during this after-school program. Students are invited into this club by their art teachers. Meetings are held weekly.
School Climate: Extracurricular Program	The Morning Show	The Woodland Morning Show is a student produced daily broadcast that includes announcements, the Pledge of Allegiance, minute of silence, and special features. The news crews' duties include writing news reports, using equipment, and reporting the weather and feature stories. Crew members apply for this position and work under the direction of a faculty member.
School Climate: Extracurricular Program	Honors Choir	The Woodland Honors Chorus is comprised of fourth and fifth grade singers who were selected by audition. These singers show giftedness in choral music and perform a variety of musical styles at school and community functions. They are service-oriented and sing for school events as well as many seasonal and patriotic events. Honors Choir members represent Woodland as our finest young people.
School Climate: Extracurricular Program	DRUMS	D.R.U.M. is an enriched music program in which selected fourth and fifth grade students are taught music in an advanced after school percussion ensemble. The ensemble gives several concerts during the year and goes on one field trip.
School Climate: Extracurricular Program	Safety Leaders	Safety Leaders perform such duties as assisting crossing guards, monitoring hallways, and helping bus and car riders. Fourth and fifth grade students apply for these positions and are chosen based on outstanding conduct, acceptable grades, and leadership qualities.

School Climate: Extracurricular Program	Junior Beta Club	Junior Beta Club is a nationally recognized organization which promotes academic excellence among students. Qualifications include the student being worthy, moral, and ethical. He/she must also possess a good mentality and credible achievement. The club is open to 5th graders with a GPA of 3.0 or higher. A major focus of the Junior Beta Club is service at home, school, and in the community. Our club travels annually to our state and national conventions and brought home state honors from several competitions.			
School Climate: Extracurricular Program	Environmental Engineers	Woodland students are motivated and inspired to take care of our environment by observing the work of our school Environmental Engineers. Fourth and fifth grade students may apply for these positions and are selected by the sponsors to collect recycled paper that has been placed in a "recycle bin."			
School Climate: Extracurricular Program	Battle of the Books	Battle of the Books Club is a district-wide reading club offered to 4th and 5th grade students. Students must read 10 books from a pre-determined list, attend practice sessions, and compete in a quiz-bowl style tournament. Teams from each school compete against each other in a district finals competition.			
School Climate: Mentors	Woodland Mentors	Coordinated through Mentor Upstate, our Woodland Mentoring Program has grown to sixty-two mentors who come one day a week to have breakfast or lunch with their mentees. All mentors are trained and have background checks and parental permission is also required for mentees. Most of our mentors are from the local business ScanSource. They also have been involved with Woodland's ADA Walk, Boosterthon, Book Fair, and Basketball Games. Our mentees have shown improvement in attitudes, attendance, behavior and academic achievement. This very positive relationship will continue for some mentees as some mentors follow them to middle school.			
School Club: Covey Clubs	Covey Clubs	Woodland teachers have helped our students "sharpen the saw" by providing opportunities for students to choose a club to explore new learning and/or participate in community service projects. Clubs meet monthly and vary from Puzzles to Cooking to Dance to Sunshine Club and Yoga. Covey Clubs, have been very popular with students.			

Mission, Vision, and Beliefs

MISSION

Our Woodland Community's mission is to develop a safe, positive, student-centered environment for all students while seeking to develop productive and responsible leaders for our world.

MOTTO

Lighting the way and changing the world

VISION

WES- <u>W</u>here <u>E</u>very Leader <u>S</u>ucceeds in Learning and Life

BELIEFS

We believe:

All students can learn and have the right to a quality education.

The purpose of the school is to create life-long learners and productive citizens and leaders.

Education is a partnership between home, school, and community.

School is a place for modeling, developing, and practicing positive character traits.

Children can adapt to rapid technological and societal changes when learning is made relevant.

School should provide a safe, positive, and nurturing environment.

School should address diversity among students both culturally and academically.





Woodland Elementary

GREENVILLE COUNTY SCHOOLS

"Lighting the way; changing the world."

VISION: Where Every Leader Succeed in Learning and in Life

<u>MISSION:</u> Our Woodland community's mission is to develop a safe, positive, student-centered environment for all students while seeking to develop productive and responsible leaders for our world.

Annual Report to the Community

Katrina Miller, Principal Frances Stone, SIC Chairman Chris Phillips, Assistant Principal Nurit' Sexton, Assistant Principal

Spring 2019

Woodland Elementary School is fully accredited by the AdvancED Accreditation Commission and proudly serves 1095 students in grades pre-kindergarten through fifth from a wide variety of cultural backgrounds. We are currently the largest elementary school in Greenville County Schools with a poverty index of 42.78% (according to the most recent data from the SC State Department of Education). All members of our professional teaching staff are 'highly qualified' and well trained for the position they hold. Seven of our teachers are National Board Certified and over 69% hold a Master's Degree or higher. Our teachers work diligently to arrange experiences that engage students in creative, rigorous, standards-based learning experiences that enable them to achieve to their highest potential. In addition to providing a rigorous state standards-based curriculum Pre-k through 5th grade and utilizing research-based BEST Practices throughout our instructional program, Woodland continues to promote student achievement through the integration of technology and the arts. Our staff regularly analyzes common formative and summative assessment data to make necessary adjustments to our instructional strategies that will support success for every student and meet the unique learning needs of our children. As a Leader in Me School, leadership is embedded in all areas of school life and strengthens students' abilities to lead and take responsibility, evaluate their own progress, set goals, and make plans to achieve them. They also demonstrate continuous progress academically, participate confidently, and contribute meaningfully with ideas and opportunities that matter not only to them but to our school. Students have taken what leadership "soft skills" they have learned in the academic setting and are applying them in other aspects of their lives. We continue to see our students grow and develop necessary self-confidence skills and attitudes to be successful leaders in the 21st century.

We are extremely proud of the academic achievement growth our students have made in past years and continue to make. We are most appreciative for the continued hard work of our teachers, staff, students, and their parents in our efforts to meet the developmental and academic needs of each child. Woodland continues to meet the criteria necessary for the distinction as an 'excellent' school and our students consistently perform higher than other Greenville County Schools on state assessment

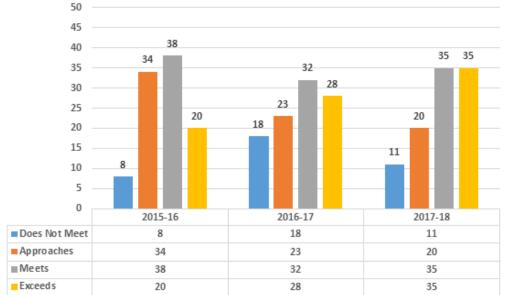
measures. Moving forward, our challenge is to continue to refine our implementation of more rigorous grade level standards and effective instructional strategies to sustain our progress and meet the unique learning needs of our children as we continue to increase student achievement. A summary of our most recent student achievement data is included in this report.

Our Parent -Teacher Association (PTA), School Improvement Council (SIC), and Parent Lighthouse are involved in key ways at Woodland. These organizations continually explore improved ways to recruit and retain parents and volunteers. We believe that utilizing the skills, talents, and abilities of our parents and volunteers further enhance our total school program effectiveness. Creating an environment and providing opportunities that welcome and engage parents as partners are key components of our continued success. The financial support, commitment to volunteerism, and creative problem-solving abilities of our parents and volunteers enable us to enjoy access to opportunities that would not be possible otherwise.

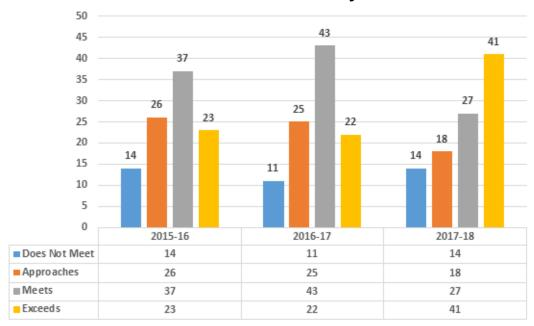
As a school family, we share a vision and belief that every child can achieve to his or her maximum potential if provided quality leadership opportunities, targeted support, consistent encouragement, and love. We remain fully committed to that vision.

Summary of Student Performance Data

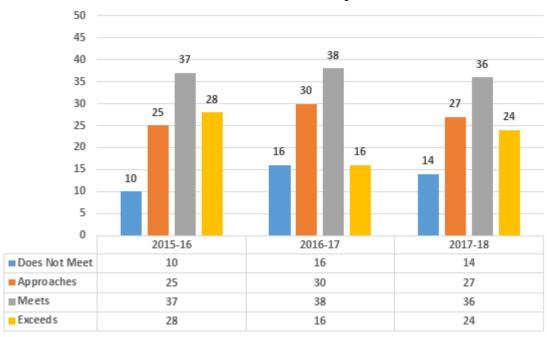




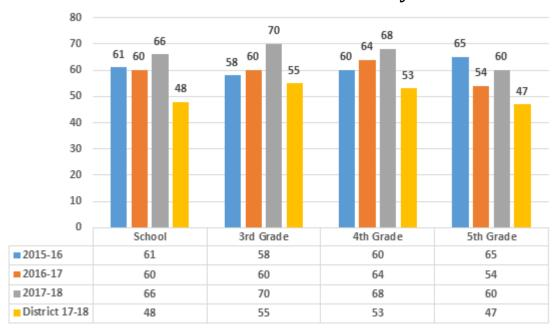
Fourth Grade: SC Ready ELA



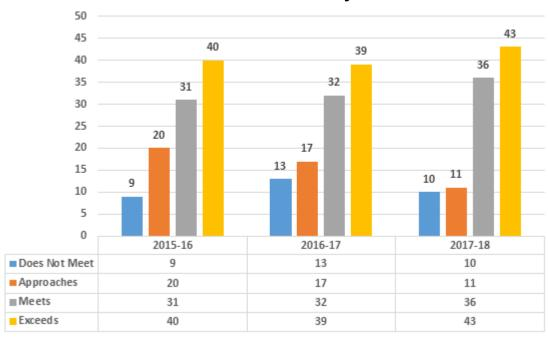
Fifth Grade: SC Ready ELA



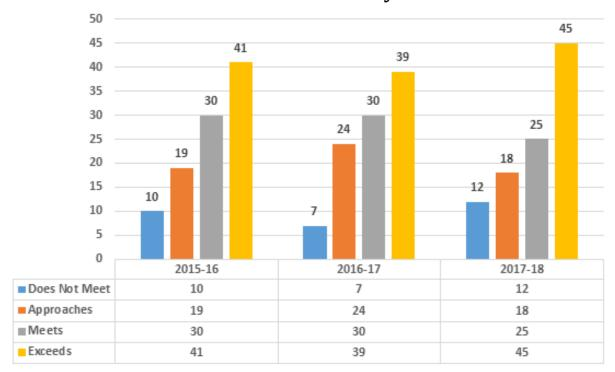
Woodland vs District: SC Ready ELA



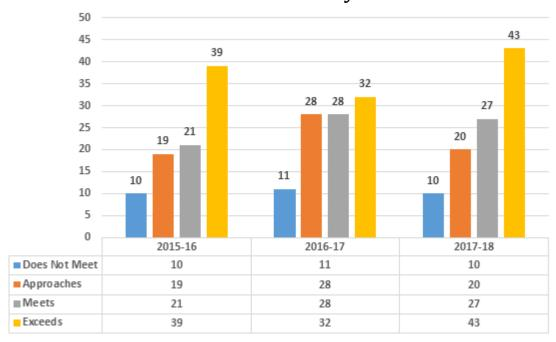
Third Grade: SC Ready Math



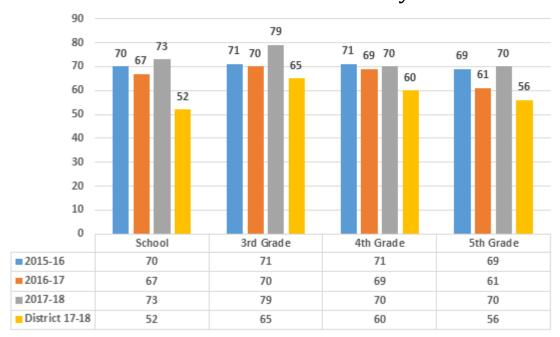
Fourth Grade: SC Ready Math



Fifth Grade: SC Ready Math



Woodland vs. District: SC Ready Math



Awards and Honors

Fully accredited by AdvancED Accreditation Commission 2018-2023

Excellent Report Card Ratings - 2009-2015, 2019

SchoolDigger-ranked 44th of 624 elementary schools in South Carolina (2018-2019)

Became an official The Leader in Me school- Fall 2014

Achieved "Lighthouse School" status with The Leader in Me-Spring 2017

Leader In Me-recognized as an Academic School of Distinction-2017-2018, 2018-2019

69 Percent of Teachers with Advanced Degrees

7 National Board Certified Teachers

National R.A.M.P Award-2013 to present (Recognized American School Counseling Model Program)

Safe School Award- 2009-2017

South Carolina Junior BETA Club Convention Results

• <u>First Place Winners</u>: Living Literature Category- 2014, 2017, 2018, 2019 Social Studies- 2015, Scrapbook Portfolio—2015, 2016, 2018, 2019 Math- 2016, 2017, Quiz Bowl-2016, Spelling 2016,

Battle of the Books- 2016, 2017, Language Arts 2017, Technology 2017, T-shirt design 2017, Songfest 2017, Spotlight on Beta 2018, 2019 Drawing 2018, Fibers 2018, Woodworking 2018, Poetry 2018, Painting 2019

- <u>Second Place Winners</u>: Spotlight on BETA 2017, Sketching 2017, Scrapbook 2016, 2018, Songfest 2018, 2019, Technology 2018, Battle of the Books 2018, Tower of Power 2018, Jewelry 2018, Science 2018, Woodworking 2019
- Third Place Winners: Sculpture 2017, Tower of Power 2017, Poster 2017, Scrapbook 2017, Special Talent 2017, 2019, T-shirt design 2018, Pastel 2018, Painting 2018, Digital Art 2018, Essay 2018, Fiber Arts-2019, Technology-2019, Math-2019
- <u>National Junior Beta Club Convention</u>-Spelling-First Place-2016, Songfest-First Place-2017, T-shirt-Second Place-2017, Math-Third Place-2017, Scrapbook-Fifth Place-2017 & First Place 2018, Poetry-First Place-2018, Science-Second Place-2018, Fiber Arts-Fifth Place-2018, Book Battle-Fifth Place-2018, Technology-Fifth Place-2018

Recognized BETA Club School of Distinction-2013-2014, 2014-2015, 2017-2018

As the 2018-2019 school year comes to a close, I am so thankful for the support that I continue to receive as principal of Woodland Elementary from the students, faculty & staff, parents, and community members. It has been an amazing year for our student leaders and achievers. Woodland students experienced tremendous growth in ELA and Math on SCReady for the 2017-2018 school year. Students in grades third through fifth grew six points in ELA and six points in Math on SCReady. Woodland Elementary also received an overall rating of "Excellent" on the South Carolina report card. I am so proud of how our students take ownership of their learning by setting WIGS (Wildly Important Goals) in Reading and Math to track their progress and celebrate their success.

We continue to utilize our one-to-one technology in second through fifth grades to provide our students with a variety of educational experiences that support student-centered learning. Our teachers continue to dissect data available through MasteryConnect, TE21, and formative and summative assessments to meet the individual needs of our students. We continue to look at the needs of the "whole child." Through the support of our parents, PTA, community partners, and student leaders we are able to provide students with clothing from our Children's Closet, Backpack Meals, Mentors, school supplies, small group counseling, and individual tutoring.

We continue to focus on strengthening and expanding our parent and community outreach and involvement through hosting the following events: Goodies for Grands, Muffins for Moms, Donuts for Dads, Leadership Day, Literacy Night, All Arts Event, Parent Leadership Nights, etc. As a member of the Greer Chamber of Commerce, Woodland Elementary continues to look for opportunities to give back to other schools and our community. This year, our student leaders collected food for the local food bank, donated clothing items to other schools in need, provided stockings to children in the hospital, collected warm items for patients, collected soda tabs for the Ronald McDonald House, and provided supplies to local animal shelters. I continue to be amazed at the generosity of our children and families. I am honored to serve as the principal of Woodland Elementary, and I am very excited about our school's future.

Katrina Miller, Principal "Lead by Serving Others" Beta motto

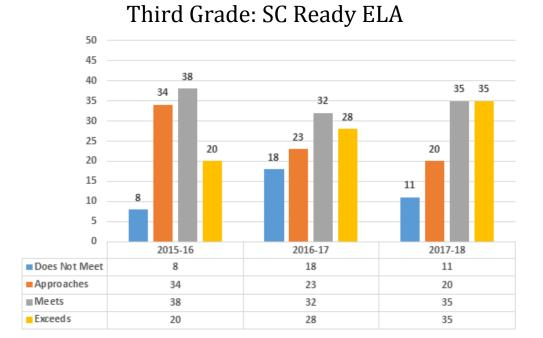




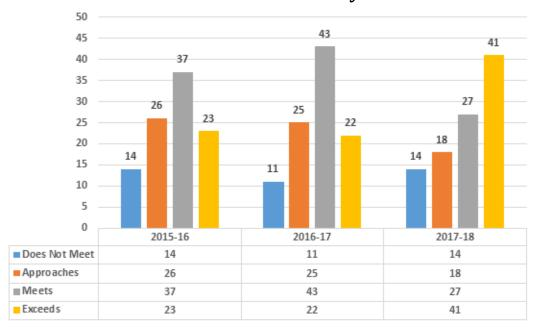


Data Analysis and Needs Assessment

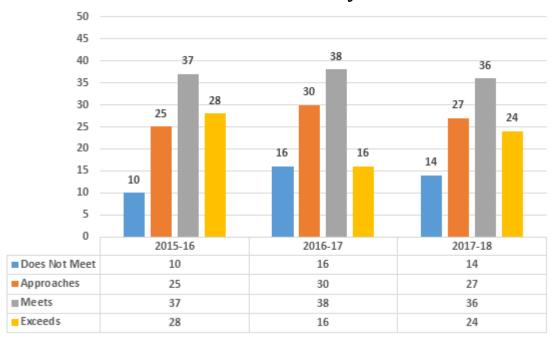
Student Achievement Needs Assessment




Fourth Grade: SC Ready ELA



Fifth Grade: SC Ready ELA



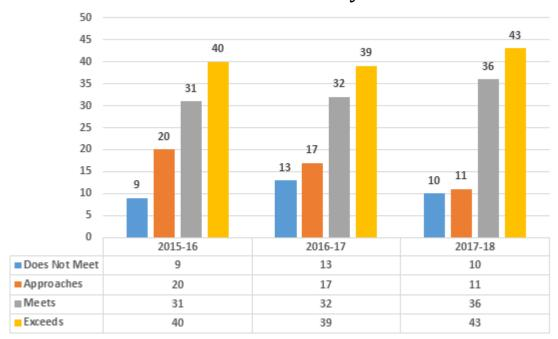
Woodland vs District: SC Ready ELA



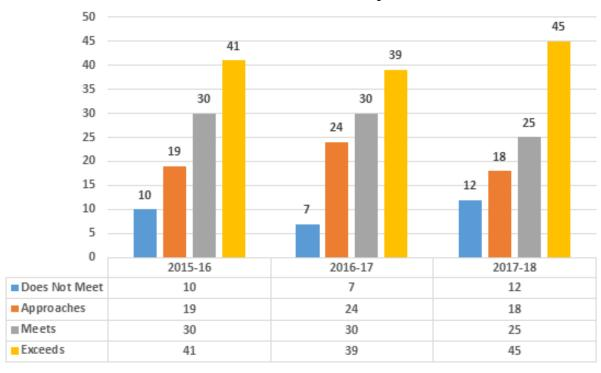
ELA Analysis

With one year of SC Ready behind them, Woodland's third-fifth graders were still scoring above the Greenville School District average in ELA. In third grade, the "meets" and "exceeds" categories were around 58-60% for 2016 and 2017 school years. "Meets" and "exceeds" increased to 70% during the 2017-2018 school year. Fourth and fifth graders remained close to the same in all categories. As our administrative team and teachers examined our ELA results, we continued to look for strategies to help our ESOL students who traditionally have had much difficulty with reading and writing. The test based analysis has proven to be very difficult as students analyze a passage and provide evidence to prove their ideas and answers. Observations and student data show that several years of intense instruction is needed for our ESOL students to make gains in reading and writing.

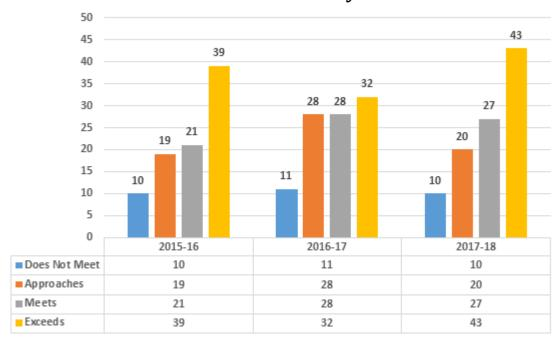
Third Grade: SC Ready Math



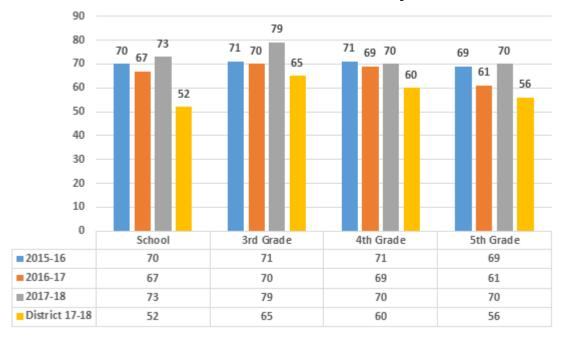
Fourth Grade: SC Ready Math



Fifth Grade: SC Ready Math



Woodland vs. District: SC Ready Math

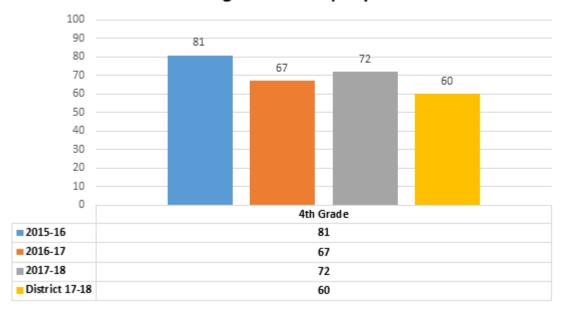


Math Analysis

Woodland continues to score above the district math average in grades three, four and five for SC Ready. Fourth grade demonstrated a higher percentage of "did not meet" with the other categories remaining almost equal for the two years of testing. Fourth and fifth graders showed a large percentage of students in the "exceeds" category. The memorization of math facts continues to be difficult for some students and prevents them from making progress in multi-step problems. School wide emphasis of learning math facts has been a Wildly Important Goal (WIG) for our students and has inspired some students to work harder at this necessary skill. ESOL students continue to score better in math than ELA; however, word problems seem to be an area of concern. More Woodland teachers have implemented "guided math groups" as a strategy to differentiate instruction and meet the individual needs of students.

Woodland SC PASS Science Overtime & District Comparison

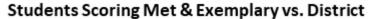
Students Scoring Met & Exemplary vs. District

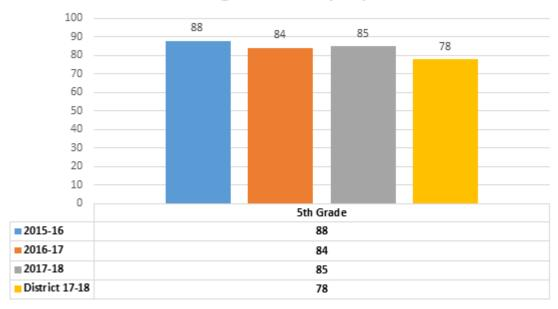


Science Analysis

For all three years, Woodland has scored above the district average in science in fourth graders. Teachers have researched different hands on methods to improve retention of science concepts and have increased work with scientific vocabulary. Language barriers still exist that cause ESOL students to have a difficult time with interpretation material; however, we continue to search for strategies and materials that will help better equip our students in science.

SC PASS Social Studies Overtime & District Comparison





Social Studies Analysis

Most students at Woodland enjoy Social Studies because of our teachers' instructional delivery. For example, teachers use dramatization, songs, plays, primary source articles, videos, artifacts, field trips with historic characters and students' reading historical novels. All of these activities lend themselves to making "history come alive for our students" and this interest is reflected in their test results. Once again, scoring above the District average, Woodland's fifth graders have maintained a high level of achievement in social studies over the past four years. Teachers have partnered with teachers from other schools to gain insight into their successful instruction and continue to provide outstanding instructional delivery.

School Climate Needs Assessment

 $17\text{-}18 \ SDE \ School \ Report \ Card - \\ \underline{https://ed.sc.gov/data/report-cards/state-report-cards/2017/view/?y=2017\&t=E\&d=2301\&s=099}$

The SDE School Report Card and AdvancED Survey results were analyzed and school climate needs were assessed and determined. According to the results, teachers feel confident that high expectations are set for students; in regards to needs, teachers expressed a need for additional student use of digital tools in addition for a desire for additional mentoring and coaching opportunities to address professional learning. According to the student responses, students felt strongly that they set goals and their learning related to these goals. Areas of need and growth included the exploration of careers and relating learning to real-life problems. The parent survey

was complimentary of Woodland's high expectations and student behavior. Parents expressed a need and desire for more communication from the classroom in addition to more access to the classroom during the instructional day. Overall, the surveys expressed many positives in addition to areas of growth.

Woodland Elementary School Professional Development/Meeting Calendar 2018-2019

<u>ELA GOAL #1</u>: During the 2018-2019 school year, the percentage of students in grades 3, 4, and 5 scoring "meets and exceeds" will increase from 66% (374/569 students) to 69% (386/560 students) as measured by the 2019 Spring SC Ready ELA.

MATH GOAL#2: During the 2018-19 school year, the percentage of students in grades 3, 4, and 5 scoring "meets and exceeds" will increase from 73% (412/569 students) to 76% (426/560 students) as measured by the 2019 Spring SC Ready Math.

Date	Topic	Responsible Party	# of points	Goal #
Thursday,	New To Woodland	Admin Team	0	Goals 1, 2
August 7,2018	Teacher Training			
10:00-12:30				
Monday,	Woodland:	Admin Team	0	Goals 1, 2
August 13, 2018	Welcome Back!			
8:00-11:15	What's New? Structures			
	and Procedures			
Tuesday,	Structures and	Admin Team	0	Goals 1, 2
August 14, 2018	Procedures: Balanced			
Grade Levels	Literacy Classroom			
	Environment			
Friday, August 17,	Autism/ADHD in the	Susan Chick	2	Goals 1,2
2018	Classroom			
Friday,	Faculty Meeting:	Admin Team	0	Goals 1, 2
August 17, 2018	Structures/Procedures			
8:00-11:30	and Poverty Awareness			
Wednesday,	Faculty Meeting and PD:	Admin Team;	1	Goals 1,2
August 22, 2018	New Power Teacher Pro	Jennifer Dixon		

3:10-4:30				
Wednesday,	Faculty Meeting and PD:	Chris Phillips,	1	Goals 1,2
August 29, 2018	Special Education	Special Education		
3:10-4:30	Services and Strategies	Team		
Wednesday,	PD: MasteryConnect for	Jennifer Dixon,	1	Goals 1,2
September 5, 2018	New Teachers	Nurit' Sexton		
3:10-4:10				
Thursday,	Kindergarten F and P	Chris Phillips,	0	Goal 1
September 6, 2018	Benchmarking	Jennifer Dixon		
12:30-1:05				
Thursday,	Faculty Council	Katrina Miller	0	Goals 1,2
September 6, 2018				
Friday, September	Discovery Learning	Sharon Hall,	0	Goals 1,2
7, 2018	Corps Coaching Day	Discovery Education		
Wednesday,	Leader In Me Coaching	Dana Penick	1	Goals 1,2
September 12, 2018	Day: 3 Lessons/			
Grade Levels	Learning Targets			
Wednesday,	Faculty Meeting:	Admin Team	0	Goals 1,2
September 12, 2018	AdvancEd/Poverty			
	Awareness			
Thursday,	Reflex Math Webinar	Jennifer Dixon	1	Goal 2
September 13, 2018	Training			
3:10-4:10				
Friday,	Digital Learning Corp	Sharon Hall,	0	Goal 1,2
September 14, 2018	Coaching Day	Discovery Education		
Thursday,	Incremental Progress	Admin Team	0	Goal 1,2
September 20, 2018	Data Meetings			
Grade Levels				
Tuesday,	PAS'T Cycle 5 Teachers/	Admin Team	0	Goal 1,2
September 25, 2018	Induction and Out of			
	State Teachers Meeting			
Tuesday,	K-5 Teachers F and P	District Training	2	Goal 1
September 25, 2018	Word Study Kit Training			
3:15-5:15				
Wednesday,	First Grade Balanced	Marjan	3	Goal 1
September 26, 2018	Literacy Training	Schoettelkotte,		
		Jennifer Dixon		
Wednesday,	Shared Leadership	Team Facilitators	0	Goal 1,2
September 26, 2018	Teams			300. 1,2
20ptc20, 2010	. 53.115			

Tuesday, October 2, 2018 3:15-5:15	K-5 Teachers F and P Word Study Kit Training	District Training	2	Goal 1
Thursday, October 4, 2018 3:10-4:10	Faculty Council	aculty Council Katrina Miller		Goals 1,2
Wednesday, October 10, 2018 3:10-4:10	TE21 MasteryConnect Training (Grades 2-5)	•		Goal 1,2
Friday, October 12, 2018	Digital Learning Corp Coaching Day	Sharon Hall, Discover Education	0	Goal 1,2
Wednesday, October 17, 2018	Leader in Me Coaching Day	Dana Penick	0	Goal 1,2
Wednesday, October 17, 2018 3:10-5:0	Faculty Meeting, United Way Kick-Off; Balanced Literacy Retraining; 2 nd Grade CogAT/Iowa Testing Training	Admin Team	1	Goal 1,2
Monday, October 22, 2018 8:00-11:00	Poverty Simulation	Beth Templeton	3	Goals 1,2
Wednesday, October 24, 2018 3:10-4:10	Technology Refresh Training	Michelle King	1	Goals 1,2
Thursday, October 25, 2018 Grade Level	F and P Benchmarking Retraining	Jennifer Dixon	0	Goal 1
Tuesday, October 30, 2018 3:10-4:00	Induction/Out of State Teacher Meeting	Jennifer Dixon	0	Goals 1,2
Wednesday, October 31, 2018	Discovery Learning Corps Coaching Day	Sharon Hall, Discovery Education	0	Goals 1,2
Wednesday, October 31, 2018 3:10-4:10	Shared Leadership Teams Meeting	Team Facilitators	0	Goals 1,2
Thursday,	Incremental Progress	Admin Team	0	Goals 1,2

November 1, 2018 Grade Level	Meeting			
Thursday, November 1, 2018	Faculty Council Meeting	Katrina Miller	0	Goals 1,2
Thursday, November 1, 2018	Reaching the Wounded (Counselors/AP)	Upstate Consortium, Nurit' Sexton	3	Goals 1,2
Thursday, Nov 15 – Friday, Nov 16, 2018	SCCTM Fall Math Conference Columbia, SC (AP, IC, 3 teachers)	SCCTM, Nurit' Sexton, Jennifer Dixon	Out of District	Goal 2
Friday, November 16, 2018	Digital Learning Corp Coaching Day	Sharon Hall, Discovery Education	0	Goal 1,2
Tuesday, November 27, 2018 3:10-4:10	Induction, Out of State Teacher Meeting	Jennifer Dixon	0	Goals 1,2
Wednesday, November 28, 2018 3:10-4:00	Shared Leadership Team Meetings	Team Facilitators	0	Goal 1,2
Wednesday, November 28, 2018 4:00-5:00	MAP Training (2 nd and 5 th Grade)	Chris Phillips	0	Goal 1,2
Thursday, December 6, 2018	Faculty Council Meeting	Katrina Miller	0	Goals 1,2
Wednesday, December 12, 2018	Discovery Education Corps Coaching Day	Sharon Hall, Discovery Education	0	Goals 1,2
Wednesday, December 12, 2018	Faculty Meeting, Balanced Literacy Retraining, Math Conference PD	Admin Team, Math Conference Participants	1	Goals 1,2
Thursday, January 10, 2019 3:10-4:10	Faculty Council	Katrina Miller	0	Goals 1,2
Wednesday, January 23, 2019 3:10-4:10	Faculty Meeting, Balanced Literacy Retraining	Admin Team	1	Goals 1,2
Thursday, January 24, 2019 Grade Level	Incremental Progress Meetings	Admin Team	0	Goal 1,2
Friday, January 25, 2019	Digital Learning Corps Coaching Day	Sharon Hall, Discovery Education	0	Goals 1,2

Tuesday, January 29, 2019 3:10-4:10	Induction/Out of State Teacher Meeting	Jennifer Dixon	0	Goals 1,2
Wednesday, January 30, 2019	Reading and Writing to Make a Difference (AP, IC, 3 Teachers)	Upstate Consortium, Jennifer Dixon	3	Goal 1
Wednesday, January 30, 2019 3:10-4:10	Shared Leadership Team Meetings	Team Facilitators	0	Goals 1, 2
Thursday, February 7, 2019 3:10	Faculty Council	Katrina Miller	0	Goals 1,2
Wednesday, February 13, 2019 3:10-4:10	Faculty Meeting, Upstate Consortium PD	Admin Team, Upstate Consortium Participants	1	Goals 1,2
Thursday, February 14, 2019 Grade Level	Incremental Progress Meetings	Admin Team	0	Goal 1,2
Thursday, Feb 14 – Saturday, Feb 16, 2019	SCIRA Reading Conference Hilton Head, SC (Principal, 6 Teachers)	SCIRA, Katrina Miller	Out of District	Goal 1
Wednesday, February 20, 2019 3:10-4:10	SCIRA Reading Conference PD	Reading Conference Participants	1	Goals 1
Tuesday, February 26, 2019 3:10-4:10	Induction/Out of State Teacher Meeting	Jennifer Dixon	0	Goals 1,2
Wednesday, February 27, 2019 3:10-4:10	Shared Leadership Teams	Team Facilitators	0	Goal 1,2
Thursday, Feb 28- March 1, 2019	Leader in Me Symposium Columbia, SC (AP, IC, 2 Teachers)	Leader In Me, Chris Phillips, Jennifer Dixon	0	Goals 1,2
Wednesday, March 6, 2019 3:10-4:10	Digital Learning Corp Coaching	Sharon Hall, Discovery Education	0	Goals 1,2
Wednesday, March 13, 2019 3:10-4:10	Faculty Meeting	Administrative Team	0	Goals 1,2
Wednesday, March 20, 2019	LIM Symposium PD	LIM Symposium Participants	1	Goal 1,2

3:10-4:10				
Tuesday, March 26, 2019	rch 26, 2019 Teachers Meeting		0	Goals 1,2
3:10-4:10 Wednesday, March 27, 2019	Shared Leadership Teams	Team Facilitators	0	Goal 1,2
3:10-4:10 Thursday, March 28, 2019 Grade Levels	Incremental Progress Administrative Tean Data Meetings		0	Goal 1,2
Friday, March 29, 2019	Digital Learning Corp Coaching	Sharon Hall, Discovery Education	0	Goal 1,2
Thursday, April 4, 2019 3:10-4:10	Faculty Council Meeting	Katrina Miller	0	Goals 1,2
Wednesday, April 10, 2019 3:10-4:10	Faculty Meeting	Administrative Team	0	Goals 1,2
Friday, April 12, 2019	Digital Learning Corp Coaching	Sharon Hall, Discovery Education	0	Goals 1,2
Tuesday, April 23, 2019 3:10-4:10	Induction/Out of State Teacher Meeting	Jennifer Dixon	0	Goals 1,2
Wednesday, April 24, 2019	dnesday, Leader In Me Training Da		0	Goals 1, 2
Thursday, April 25, 2019 Grade Levels	Incremental Progress Data Meetings	Administrative Team	0	Goals 1,2
Wednesday, May 1, 2019 3:10-4:10	Testing Training for Grades 2-5	Chris Phillips, Nurit' Sexton	0	Goals 1,2
Thursday, May 2, 2019 3:10-4:10	Faculty Council	Katrina Miller	0	Goals 1,2
Wednesday, May 8, 2019 3:10-4:10	Faculty Meeting: End of the Year Procedures	Admin Team	0	
Wednesday, May 15, 2019	Shared Leadership Team Meetings	Team Facilitators	0	Goal 1,2

Action Plan

Performance Goal Area:
School Climate (Parent Involvement, Safe and Healthy Schools, etc.)* (* required)
Priority
Gifted and Talented Requires Gifted and Talented: Academic Gifted and Talented: Artistic Gifted and Talented: Social and Emotional 1 Academic Goal and 1 Additional Goal Gifted and Talented: Other
PERFORMANCE GOAL: 1 The percentage of students scoring Meets Expectations and Exceeds
Expectations on SC READY ELA will increase from 60% in 2016-17 to 75% in 2022-23.
Per SBE Regulation 43-261, measurable performance goals, written in five-year increments, shall be developed to address the major areas of discrepancy found in the needs assessment in key areas reported in the district and school report cards.
INTERIM PERFORMANCE GOAL: The percentage of students scoring Meets Expectations and Exceeds Expectations on SC READY ELA will increase by 3% annually.

DATA SOURCE(s):	AVERAGE BASELINE	2017-18	2018–19	2019–20	2020–21	2021–22	2022–23
SC READY ELA SDE website and School Report Card	60% Meets Expectations and Exceeds Expectations (2016-17)	School Projected Elementary 63	63	66	69	72	75
		School Actual Elementary 66					
SC READY ELA SDE website and School Report Card	49% Meets Expectations and Exceeds Expectations (2016-17)	District Projected Elementary 52	52	55	58	61	64
		District Actual Elementary 52					

ACTION	EVALUATION
PLAN FOR	
STRATEGY	
#1:	

ACTIVITY	TIMELINE (Start and End Dates)	PERSON RESPONSIBLE	ESTIMATED COST	FUNDING SOURCE	INDICATORS OF IMPLEMENTATION
1. Continue to Implement Balanced Literacy and the District Literacy Framework with fidelity across all grade levels.	2018-2023	Instructional Coach, Admin Team, Literacy Mentors	TBD (Cost of training personnel)	TBD	Observations, anecdotal notes, and lesson plans. Instructional Observations and Instructional Rounds Increased number of students reading on grade level by 3 rd grade Continue 3/2019
2. Implement a framework for common planning across the grade level to ensure alignment of instructional practices and support intentional unit and lesson planning responsive to student needs.	2018-2023	Instructional Coach, Admin Team, Grade Level Chairs	\$0	\$0	Collaborative planning, data analysis, unit planning, protected planning times. Evidence of Common Planning reflected in school schedule Evidence of common planning through instructional rounds and classroom observations Continue 3/2019
3. Coach teachers in instructional best practices using the district coaching framework	2018-2023	Instructional Coach, Admin Team, Literacy Mentors	\$0	\$0	Consistent implementation of coaching events during a coaching cycle with grade level teams and reflective practices Continue 3/2019

ACTION PLAN FOR	EVALUATION
STRATEGY #1:	

ACTIVITY	TIMELINE (Start and End Dates)	PERSON RESPONSIBLE	ESTIMATED COST	FUNDING SOURCE	INDICATORS OF IMPLEMENTATION
4. Provide intentional support for consistently scheduled, sustained independent reading	2018-2023	Instructional Coach, Admin Team, Literacy Mentors	\$0	NA	Classroom libraries offer a wide selection of texts that reflect students' interests and needs. Teachers lead focused reading conferences and small group work. Students can articulate and demonstrate progress toward their reading goal(s). Continue 3/2019

Performance Goal Area: Student Achievement* Teacher/Administrator Quality*
School Climate (Parent Involvement, Safe and Healthy Schools, etc.)* (* required)
Priority
Gifted and Talented Requires Gifted and Talented: Academic Gifted and Talented: Artistic
Gifted and Talented: Social and Emotional 1 Academic Goal and 1 Additional Goal Gifted and
Talented: Other
PERFORMANCE GOAL: 2 The percentage of students scoring Meets Expectations and Exceeds
Expectations on SC READY Math will increase from 67% in 2016-17 to 81% in 2022-23.
INTERIM PERFORMANCE GOAL: The percentage of students scoring Meets Expectations and
Exceeds Expectations on SC READY Math will increase by 3% annually.

DATA SOURCE(s):	AVERAGE BASELINE	2017-18	2018–19	2019–20	2020–21	2021–22	2022–23
SC READY Math SDE website and School Report Card	67% Meets Expectations and Exceeds Expectations (2016-17)	School Projected Elementary 70	70	73	76	79	81
		School Actual Elementary 76					
SC READY Math SDE website and School Report Card	54% Meets Expectations and Exceeds Expectations (2016-17)	District Projected Elementary 57	57	60	63	66	69
		District Actual Elementary 60					

ACTION PLAN with texts value as graphs, chart	EVALUATION				
ACTIVITY	TIMELINE (Start and End Dates)	PERSON RESPONSIBLE	ESTIMATED COST	FUNDING SOURCE	INDICATORS OF IMPLEMENTATION
1. Scaffold student thinking through modeling and think alouds to	2018-2023	Admin Team Instructional Coach	\$0	NA	Intentional collaborative planning based on student data Evidence of teacher
think alouds to support independence as mathematicians who are conceptual and critical thinkers.					modeling and think alouds Evidence of students engaged in collaborative conversations and independent problem solving Continue 3/2019
2. Incorporate real-world problem solving and critical thinking opportunities into daily instruction and assessment.	2018-2023	Admin Team Instructional Coach	\$0	NA	Rigorous, aligned formative assessment Evidence of students independently persevering through problem solving. Effective and strategic use of mathematical tools. Evidence of contextual and conceptual reasoning. Continue 3/2019

ACTION PLAN mathematics ins	EVALUATION				
ACTIVITY	TIMELINE (Start and End Dates)	PERSON RESPONSIBLE	ESTIMATED COST	FUNDING SOURCE	INDICATORS OF IMPLEMENTATION
1. Implement tasks that promote reasoning and problem solving	2018-2023	Admin Team Instructional Coach	\$1000.00	District Funds	Observations of problem solving and reasoning Continue 3/2019
2. Enhance student understanding of mathematical concepts through intentional and authentic use of content vocabulary	2018-2023	Admin Team Instructional Coach	\$0	NA	Observations, lesson plans, professional development, classroom evidence of content vocabulary instruction Continue 3/2019
3. Provide professional learning opportunities to build content knowledge and pedagogy	2018-2023	Admin Team Instructional Coach	\$0	NA	Evidence of unit and lesson planning, collaborative dialogue, increased use of Mastery Connect for assessment alignment, evidence of content specific PLO Continue 3/2019
4. Implement the MTSS framework intervention guidelines with fidelity.	2018-2023	Admin Team Instructional Coach	\$0	NA	Formative and summative assessments to info about the focus, duration, and effectiveness of the intervention Intervention Logs
					Continue 3/2019

Performance Goal Area:
School Climate (Parent Involvement, Safe and Healthy Schools, etc.)* (* required)
Priority
Gifted and Talented Requires Gifted and Talented: Academic Gifted and Talented: Artistic
Gifted and Talented: Social and Emotional 1 Academic Goal and 1 Additional Goal Gifted and
Talented: Other
PERFORMANCE GOAL: 3 The percentage of students scoring Meets Expectations and Exceeds
Expectations on SCPASS Science will meet or exceed the state and federal accountability standard
annually from 2018-19 through 2022-23.
INTERIM PERFORMANCE GOAL: The percentage of students scoring Meets Expectations and
Exceeds Expectations on SCPASS Science will increase by 3% annually.

DATA SOURCE(s):	AVERAGE BASELINE	2017-18	2018–19	2019–20	2020–21	2021–22	2022–23
SCPASS Science SDE website and School Report Card	Baseline will be established in 2017-18 Grade 4 only	School Projected Elementary	75	78	81	84	87
		School Actual Elementary 72					
SCPASS Science SDE website and School Report Card	Baseline will be established in 2017-18 Grade 4 only	District Projected Elementary	63	66	69	72	75
		District Actual Elementary 60					

ACTION PLAN other hands on	EVALUATION				
ACTIVITY TIMELINE (Start and End Dates)		tart and RESPONSIBLE COST		FUNDING SOURCE	INDICATORS OF IMPLEMENTATION
1. Teachers will plan in grade levels and deliver instructional strategies from district science kits	2018-2023	Admin Team Instructional Coach	\$0	NA	Lesson plans, classroom observations Continue 3/2019
2. Teachers will improve use of MasteryConnect results for differentiating Instruction in science	2018-2023	Admin Team Instructional Coach	\$0	NA	Lesson plans, classroom observations Continue 3/2019
3. Utilize services of district Science Specialist for training	2018-2023 Admin Team Instructional Coach		\$0	NA	Attendance log Continue 3/2019

Performance Goal Area: Student Achievement* Teacher/Administrator Quality*
School Climate (Parent Involvement, Safe and Healthy Schools, etc.)* (* required)
Priority
Gifted and Talented Requires Gifted and Talented: Academic Gifted and Talented: Artistic
Gifted and Talented: Social and Emotional 1 Academic Goal and 1 Additional Goal Gifted and
Talented: Other
PERFORMANCE GOAL: 4 The percentage of students scoring Meets Expectations and Exceeds
Expectations on SCPASS Social Studies will meet or exceed the state and federal accountability
standard from 2018-19 through 2022-23.
INTERIM PERFORMANCE GOAL: The percentage of students scoring Meets Expectations and
Exceeds Expectations on SCPASS Social Studies will increase by 3% annually.

DATA SOURCE(s):	AVERAGE BASELINE	2017-18	2018–19	2019–20	2020–21	2021–22	2022–23
SCPASS Social Studies SDE website and School Report Card	Baseline will be established in 2017-18 Grade 5 only	School Projected Elementary	88	91	94	97	100
		School Actual Elementary 85					
SCPASS Social Studies SDE website and School Report Card	Baseline will be established in 2017-18 Grade 5 only	District Projected Elementary	81	84	87	90	93
		District Actual Elementary 78					

ACTION PLAN planning with di	EVALUATION				
ACTIVITY	TIMELINE (Start and End Dates)	PERSON RESPONSIBLE	ESTIMATED COST	FUNDING SOURCE	INDICATORS OF IMPLEMENTATION
1. Teachers will plan in grade levels and deliver instructional strategies from district resources	2018-2023	Admin Team Instructional Coach	\$0	NA	Lesson plans, classroom observations Continue 3/2019
2. Teachers will improve use of MasteryConnect results for differentiating Instruction in social studies	2018-2023	Admin Team Instructional Coach	\$0	NA	Lesson plans, classroom observations Continue 3/2019
3. Utilize services of district Social Studies Specialist for training	2018-2023	Admin Team Instructional Coach	\$0	NA	Attendance log Continue 3/2019

Performance Goal Area:
School Climate (Parent Involvement, Safe and Healthy Schools, etc.)* (* required)
Priority
Gifted and Talented Requires Gifted and Talented: Academic Gifted and Talented: Artistic
Gifted and Talented: Social and Emotional 1 Academic Goal and 1 Additional Goal Gifted and
Talented: Other
PERFORMANCE GOAL: 5 Annually increase learning outcomes for traditionally underperforming
student demographic groups across the performance goals as measured by gap data for each
standardized test (Hispanic – Hispanic/Latino, AA - Black/African-American, SWD - Disabled, LEP -
Limited English Proficient, SIP - Students in Poverty).
INTERIM PERFORMANCE GOAL: Meet annual targets below.

DATA SOURCE(s):	AVERAGE BASELINE 2016-17	2017-18	2018–19	2019–20	2020–21	2021–22	2022–23
SC READY ELA SC SDE Website	42% Meets Expectations and Exceeds Expectations	School Projected Hispanic 45	45	48	51	54	57
SC READY ELA SC SDE Website		School Actual Hispanic 48					
SC READY ELA SC SDE Website	33% Meets Expectations and Exceeds Expectations	District Projected Hispanic 36	36	29	42	45	48
SC READY ELA SC SDE Website		District Actual Hispanic 34					
SC READY ELA SC SDE Website	38% Meets Expectations and Exceeds Expectations (2016-17)	School Projected AA 41	41	44	47	50	53

		1		Т			
SC READY ELA SC SDE Website		Actual AA 46					
SC READY ELA SC SDE Website	22% Meets Expectations and Exceeds Expectations	District Projected AA 25	25	28	31	34	37
SC READY ELA SC SDE Website		District Actual AA 25					
SC READY ELA SC SDE Website	24% Meets Expectations and Exceeds Expectations	School Projected SWD 27	27	30	33	36	39
SC READY ELA SC SDE Website		School Actual SWD 18					
SC READY ELA SC SDE Website	11% Meets Expectations and Exceeds Expectations	District Projected SWD 14	14	17	20	23	26
SC READY ELA SC SDE Website		District Actual SWD 12					
SC READY ELA SC SDE Website	34% Meets Expectations and Exceeds Expectations	School Projected LEP 37	37	40	43	46	49
SC READY ELA SC SDE Website		School Actual LEP 50					

SC READY ELA SC SDE Website	32% Meets Expectations and Exceeds Expectations	District Projected LEP 35	35	38	41	44	47
SC READY ELA SC SDE Website		District Actual LEP 33					
SC READY ELA SC SDE Website	40% Meets Expectations and Exceeds Expectations	School Projected SIP 43	43	46	49	52	55
SC READY ELA SC SDE Website		School Actual SIP 49					
SC READY ELA SC SDE Website	35% Meets Expectations and Exceeds Expectations	District Projected SIP 38	38	41	44	47	50
SC READY ELA SC SDE Website		District Actual SIP 33					
SC READY Math SC SDE Website	52% Meets Expectations and Exceeds Expectations	School Projected Hispanic 55	55	58	61	64	67
SC READY Math SC SDE Website		School Actual Hispanic 53					
SC READY Math SC SDE Website	36% Meets Expectations and Exceeds Expectations	District Projected Hispanic 39	39	42	45	48	51

SC READY Math SC SDE Website		District Actual Hispanic 42					
SC READY Math SC SDE Website	46% Meets Expectations and Exceeds Expectations	School Projected AA 46	49	52	55	58	61
SC READY Math SC SDE Website		School Actual AA 58					
SC READY Math SC SDE Website	24% Meets Expectations and Exceeds Expectations	District Projected AA 27	27	30	33	36	39
SC READY Math SC SDE Website		District Actual AA 28					
SC READY Math SC SDE Website	32% Meets Expectations and Exceeds Expectations	School Projected SWD 35	35	38	41	44	47
SC READY Math SC SDE Website		School Actual SWD 32					
SC READY Math SC SDE Website	15% Meets Expectations and Exceeds Expectations	District Projected SWD 18	18	21	24	27	30
SC READY Math SC SDE Website		District Actual SWD 16					

SC READY Math SC SDE Website	48% Meets Expectations and Exceeds Expectations	School Projected LEP 51	51	54	57	60	63
SC READY Math SC SDE Website		School Actual LEP 54					
SC READY Math SC SDE Website	37% Meets Expectations and Exceeds Expectations	District Projected LEP 40	40	43	46	49	52
SC READY Math SC SDE Website		District Actual LEP 42					
SC READY Math SC SDE Website	48% Meets Expectations and Exceeds Expectations	School Projected SIP 51	51	54	57	60	63
SC READY Math SC SDE Website		School Actual SIP 57					
SC READY Math SC SDE Website	33% Meets Expectations and Exceeds Expectations	District Projected SIP 36	36	39	42	45	48
SC READY Math SC SDE Website		District Actual SIP 38					

ACTION PLAN	FOR STRAT	EGY #1:			EVALUATION
ACTIVITY	TIMELINE (Start and End Dates)	PERSON RESPONSIBLE	ESTIMATED COST	FUNDING SOURCE	INDICATORS OF IMPLEMENTATION
1. Provide support for implementing data driven reflective conversations to improve teaching practice (district, school, and individual data).	2018-2023	Admin Team Instructional Coach	\$0	NA	Evidence of data driven conversations from district and school meetings- Principal meetings, Principal/IC meetings Continue 3/2019
2. Provide strategy and content support for teachers	2018-2023	Admin Team Instructional Coach	\$0	NA	District and school- based professional development offerings that provide best practice strategies and content to teachers Continue 3/2019
3. Provide professional learning opportunities for instructional strategies for diverse learners	2018-2023	Admin Team Instructional Coach	\$0	NA	Evidence of strategies for diverse learners being used in classrooms as indicated by classroom observations and Instructional Rounds Professional Development Offerings on diverse learner strategies Continue 3/2019

ACTION PLAN Systems of Supp	EVALUATION				
ACTIVITY	TIMELINE (Start and End Dates)	PERSON RESPONSIBLE	ESTIMATED COST	FUNDING SOURCE	INDICATORS OF IMPLEMENTATION
1.All schools will implement OnTrack to evaluate and monitor attendance, behavior, and course grades for individual students in order to provide needed support.	2018-2023	Admin Team Instructional Coach	\$0	NA	Evidence of EWRS intervention logs and regular team meetings by the school-based EWRS team Beginning Fall 2019
2. Schools will utilize GCSource data to identify school-wide trends and determine strategies to increase student performance among student groups	2018-2023	Admin Team Instructional Coach	\$0	NA	Evidence of EWRS intervention logs and regular team meetings by the school-based EWRS team Continue 3/2019

Performance Goal Area:
School Climate (Parent Involvement, Safe and Healthy Schools, etc.)* (* required)
Priority
Gifted and Talented Requires Gifted and Talented: Academic Gifted and Talented: Artistic
Gifted and Talented: Social and Emotional 1 Academic Goal and 1 Additional Goal Gifted and
Talented: Other
PERFORMANCE GOAL: 6 Annually increase the percentage of K-5 students reading on grade level
as defined by Fountas and Pinnell, Fastbridge, MAP, and other measures.
INTERIM PERFORMANCE GOAL: Meet annual targets below.

DATA SOURCE(s):	AVERAGE BASELINE	2017-18	2018–19	2019–20	2020–21	2021–22	2022–23
Fountas and Pinnell	Criterion Reference Measure	School Projected					
		School Actual	Baseline will be established in Spring 2019				
Fastbridge	Norm Reference Measure	School Projected					
		School Actual	Baseline will be established in Spring 2019				

MAP Winter Reading	% students with Winter Reading RIT at or above criteria for scoring Meets Expectations or Exceeds Expectations on SC READY ELA	School Projected		Grade 2 - 54% Grade 5 - 59%			
South Carolina MAP Linking Study – December 2016	2 nd grade criteria RIT = 189 62 nd percentile 5 th grade criteria RIT = 216 66 th percentile	School Actual	Grade 2 – 51% Grade 5 - 56%				
Fountas and Pinnell		District Projected					
		District Actual	Baseline will be established in Spring 2019				
Fastbridge		District Projected					
		District Actual	Baseline will be established in Spring 2019				
MAP Winter Reading	% students with Winter Reading RIT at or above criteria for scoring Meets Expectations or Exceeds Expectations on SC READY ELA	District Projected		Grade 2 - 38% Grade 5 - 34%			

South Carolina MAP Linking Study – December 2016	2 nd grade criteria RIT = 189 62 nd percentile 5 th grade criteria RIT = 216 66 th percentile	District Actual	Grade 2 - 40% Grade 5 - 42%					
--	--	--------------------	--------------------------------------	--	--	--	--	--

ACTION PLAN instruction to m Literacy Frame	EVALUATION				
ACTIVITY	TIMELINE (Start and End Dates)	PERSON RESPONSIBLE	ESTIMATED COST	FUNDING SOURCE	INDICATORS OF IMPLEMENTATION
Implementation of a professional learning plan to support school leadership teams (administrators, instructional coach, literacy specialists, and literacy mentors) in building capacity for consistent implementation of all the GCS Balanced Literacy Framework Components	2018-2023	Admin Team Instructional Coach Literacy Mentors	\$1000.00	District	Evidence of school- based trainings and implementation of GCS Frameworks for Literacy Continue 3/2019
2. Implement Balanced Literacy with fidelity across all grade levels	2018-2023	Admin Team Instructional Coach Literacy Mentors	TBD	TBD	Observations, anecdotal notes, and lesson plans. Instructional Observations and Instructional Rounds Increased number of students reading on grade by third grade Continue 3/2019

ACTION PLAN instruction to m Literacy Frame	EVALUATION				
ACTIVITY	TIMELINE (Start and End Dates)	PERSON RESPONSIBLE	ESTIMATED COST	FUNDING SOURCE	INDICATORS OF IMPLEMENTATION
3. Provide a framework for explicit and consistent instruction in language and word study (phonics and phonological awareness)	2018-2023	Admin Team Instructional Coach Literacy Mentors	\$0	NA	Observations, anecdotal notes, and lesson plans. Increased percentage of students scoring in the 60% and above in all categories on the FastBridge Assessments Continue 3/2019
4. Implement a framework for common planning across the district to ensure alignment of instructional practices and support intentional unit and lesson planning responsive to student needs.	2018-2023	Admin Team Instructional Coach Literacy Mentors	\$0	NA	Collaborative planning, data analysis, unit planning, protected planning times. Evidence of Common Planning reflected in school schedule Evidence of common planning through instructional rounds and classroom observations Continue 3/2019
5. Coach teachers in instructional best practices using the district coaching framework	2018-2023	Admin Team Instructional Coach Literacy Mentors	\$0	NA	Consistent implementation of coaching events during a coaching cycle with grade level teams and reflective practices Continue 3/2019

ACTION PLAN interventions ali assessment (IE:	EVALUATION				
ACTIVITY	TIMELINE (Start and End Dates)	PERSON RESPONSIBLE	ESTIMATED COST	FUNDING SOURCE	INDICATORS OF IMPLEMENTATION
1. Coach teachers in instructional best practices for Tier 2 and Tier 3 classroom interventions	2018-2023	Admin Team Instructional Coach Literacy Mentors	\$0	District	Implementation of coaching events with grade level teams and reflective practices. Evidence of Tier 2 and Tier 3 interventions within classrooms as noted by observations and Instructional Rounds Continue 3/2019
2.Implement the MTSS framework and intervention guidelines with fidelity	2018-2023	Admin Team Instructional Coach Literacy Mentors	TBD	TBD	Formative and summative assessments to inform about the focus, duration, and effectiveness or the intervention. Continue 3/2019
3. Track pull-out interventions with students to ensure fidelity of implementation	2018-2023	Admin Team Instructional Coach Literacy Mentors	\$0	NA	Evidence of interventions by students including duration of intervention and specific intervention implemented Continue 3/2019
4. Provide intensive professional development to reading interventionists to ensure the implementation	2018-2023	Admin Team Instructional Coach Literacy Mentors	TBD	TBD	Agendas of district professional development for reading interventionists Continue 3/2019

ACTION PLAN interventions ali assessment (IE:	EVALUATION				
ACTIVITY	TIMELINE (Start and End Dates)	PERSON RESPONSIBLE	ESTIMATED COST	FUNDING SOURCE	INDICATORS OF IMPLEMENTATION
of best practices across all schools.					

Performance Goal Area: ☐ Student Achievement* ☐ Teacher/Administrator Quality* ☐									
School Climate (Parent Involvement, Safe and Healthy Schools, etc.)* (* required)									
Priority									
·									
Gifted and Talented Requires Gifted and Talented: Academic Gifted and Talented: Artistic									
Gifted and Talented: Social and Emotional									
1 Academic Goal and 1 Additional Goal Gifted and Talented: Other									
PERFORMANCE GOAL: 1 The school will have qualified, diverse teachers (gender and ethnicity)									
by 2023.									
INTERIM PERFORMANCE GOAL: Meet annual targets below.									

DATA SOURCE(s):	AVERAGE BASELINE	2017-18	2018–19	2019–20	2020–21	2021–22	2022–23
Employment report	Baseline will be established at the end of 2018-19 school year	School Projected		TBD	TBD	TBD	TBD
		School Actual					
Employment report	Baseline will be established at the end of 2018-19 school year	District Projected		TBD	TBD	TBD	TBD
		District Actual					

ACTION PLAN candidates.	EVALUATION				
ACTIVITY	TIMELINE (Start and End Dates)	PERSON RESPONSIBLE	ESTIMATED COST	FUNDING SOURCE	INDICATORS OF IMPLEMENTATION
1. Identify grade levels where there is limited or no diversity.	2018-2023	Admin Team	\$0	NA	Ongoing focus Continue 3/2019
2. Promote our school as a great place to work.	2018-2023	Admin Team	\$0	NA	Plans in place for schools Continue 3/2019
3. Interview quality candidates who are diverse.	2018-2023	Admin Team	\$0	NA	Ongoing identification of candidates Continue 3/2019

Performance Goal Area: ☐ Student Achievement* ☐ Teacher/Administrator Quality* ☐									
School Climate (Parent Involvement, Safe and Healthy Schools, etc.)* (* required)									
Priority									
Gifted and Talented Requires Gifted and Talented: Academic Gifted and Talented: Artistic									
Gifted and Talented: Social and Emotional 1 Academic Goal and 1 Additional Goal Gifted and									
Talented: Other									
PERFORMANCE GOAL: 1 Achieve and maintain a rate of 90% among parents, students, and									
teachers who agree or strongly agree that they feel safe during the school day on the South Carolina									
Department of Education Survey.									
INTERIM PERFORMANCE GOAL: Meet annual targets below.									

DATA SOURCE(s):	AVERAGE BASELINE 2016-17	20017-18	2018–19	2019–20	2020–21	2021–22	2022–23
SDE School Report Card Survey	93	School Projected Students	≥ 90	≥ 90	≥ 90	≥ 90	≥ 90
		School Actual Students 93					
SDE School Report Card Survey	100	School Projected Teachers	≥ 90	≥ 90	≥ 90	≥ 90	≥ 90
		School Actual Teachers 100					
SDE School Report Card Survey	93	School Projected Parents	≥ 90	≥ 90	≥ 90	≥ 90	≥ 90

		School Actual Parents 94					
SDE School Report Card Survey	91	District Projected Students	≥ 90	≥ 90	≥ 90	≥ 90	≥ 90
		District Actual Students 86					
SDE School Report Card Survey	94	District Projected Teachers	≥ 90	≥ 90	≥ 90	≥ 90	≥ 90
		District Actual Teachers 97					
SDE School Report Card Survey	88	District Projected Parents	≥ 90	≥ 90	≥ 90	≥ 90	≥ 90
		District Actual Parents 88					

ACTION PLAN	EVALUATION					
ACTIVITY	TIMELINE (Start and End Dates)	Start and RESPONSIBLE		FUNDING SOURCE	INDICATORS OF IMPLEMENTATION	
Ensure every student connected with a caring	2018-2023	Admin Team Guidance Dept	\$0	N/A	Students connected with adults in school buildings or buses. Continue 3/2019	

ACTION PLAN	EVALUATION				
ACTIVITY	TIMELINE (Start and End Dates)	PERSON RESPONSIBLE	ESTIMATED COST	FUNDING SOURCE	INDICATORS OF IMPLEMENTATION
adult.					
2. Continue to implement community mentoring program to support students.	2018-2023	Admin Team Guidance Dept	\$0	Community Sponsor	Community members mentoring students in schools Continue 3/2019
3. Further use and development of targeted guidance small groups to support students and school needs.	2018-2023	Admin Team Guidance Dept	\$0	N/A	Guidance meeting with small groups of students with specific needs Continue 3/2019

Performance Goal Area: ☐ Student Achievement* ☐ Teacher/Administrator Quality* ☐ School Climate (Parent Involvement, Safe and Healthy Schools, etc.)* (* required) ☐ District Priority							
Gifted and Talented Requires Gifted and Talented: Academic Gifted and Talented: Artistic Gifted and Talented: Social and Emotional I Academic Goal and I Additional Goal Gifted and Talented: Other							
PERFORMANCE GOAL: 2 The school will proactively address student behavior so the percentage of students recommended for expulsion each year is maintained at less than 1% of the total student population.							
PERFORMANCE GOAL: 3 The school will continue to contribute to a safe school environment and positively impact student behavior as indicated by an annual expulsion rate of less than .07 %.							
INTERIM PERFORMANCE GOAL: Meet annual targets below.							

Percent Recommended for Expulsion

DATA SOURCE(s):	AVERAGE BASELINE	2017-18	2018–19	2019–20	2020–21	2021–22	2022–23
ESSA Federal Accountability and SDE School Report Card	(2016-17) 0	School Projected	≤1.0	≤1.0	≤1.0	≤1.0	≤1.0
		School Actual 0					
ESSA Federal Accountability and SDE School Report Card	(2016-17) 0.7	District Projected	≤1.0	≤1.0	≤1.0	≤1.0	≤1.0
		District Actual 0.8					

Annual Expulsion Rate

7 Hilliau Expuisio	T	ı	1	1	I	I	1
DATA SOURCE(s):	AVERAGE BASELINE	2017-18	2018–19	2019–20	2020–21	2021–22	2022–23
ESSA Federal Accountability and SDE School Report Card	(2016-17) 0	School Projected	≤.07	≤.07	≤.07	≤.07	≤.07
		School Actual 0					
ESSA Federal Accountability and SDE School Report Card	(2016-17) .04	District Projected	≤.07	≤.07	≤.07	≤.07	≤.07
		District Actual .04					

ACTION PLAN implement proactive structures to guit to a safer and m	EVALUATION				
ACTIVITY	TIMELINE (Start and End Dates)	PERSON RESPONSIBLE	ESTIMATED COST	FUNDING SOURCE	INDICATORS OF IMPLEMENTATION
1. Continue to provide and improve programs such as alternative placement within school, alternative schools, satellite diploma	2018-2023	Admin Team	\$0	NA	Alternative programs in place Continue 3/2019

ACTION PLAN implement proa structures to gui to a safer and m	EVALUATION				
ACTIVITY	TIMELINE (Start and End Dates)	PERSON RESPONSIBLE	ESTIMATED COST	FUNDING SOURCE	INDICATORS OF IMPLEMENTATION
programs, and virtual school to assist students who struggle in a traditional school environment.					
2. Expand and enhance the utilization of Early Warning Systems to proactively intervene with students to limit expellable offenses.	2018-2023	Admin Team	\$0	NA	GCSource and interventions used at WES with fidelity Continue 3/2019
3. Further develop peer mentoring programs to support students and develop empathy.	2018-2023	Admin Team Counselors	\$0	NA	Peer mentoring in schools Continue 3/2019
4. Ensure every student connected with a caring adult.	2018-2023	Admin Team Counselors	\$0	NA	Students connected with adults in school buildings or buses Continue 3/2019

Performance Goal Area: ☐ Student Achievement* ☐ Teacher/Administrator Quality* ☐							
School Climate (Parent Involvement, Safe and Healthy Schools, etc.)* (* required)							
Priority							
Gifted and Talented Requires Gifted and Talented: Academic Gifted and Talented: Artistic Gifted and Talented: Social and Emotional							
1 Academic Goal and 1 Additional Goal Gifted and Talented: Other							
PERFORMANCE GOAL: 4 The school will demonstrate a caring environment as indicated by an							
increase in the percent of elementary students who describe their teacher as caring on the AdvancED							
Culture and Climate Survey.							
INTERIM PERFORMANCE GOAL: Meet annual targets below.							

DATA SOURCE(s):	AVERAGE BASELINE 2016-17	2017-18	2018–19	2019–20	2020–21	2021–22	2022–23
AdvancED Culture & Climate Surveys	91	School Projected	91	91	91	91	91
		School Actual 91					
AdvancED Culture & Climate Surveys	89	District Projected	90	90	90	90	90
		District Actual 90					

ACTION PLAN custodians, bus officers, adminis	EVALUATION				
ACTIVITY	TIMELINE (Start and End Dates)	PERSON RESPONSIBLE	ESTIMATED COST	FUNDING SOURCE	INDICATORS OF IMPLEMENTATION
1. Expand mentoring program for students	2018-2023	School Team Counselors	\$0	NA	Students assigned to an adult at the school. Continue 3/2019
2. Enhance professional development to increase staff awareness and understanding of community being served	2018-2023	School Team	\$0	NA	Poverty Awareness Training Completed Aug and Fall PD 2018 Continue 3/2019
3. Provide opportunities for support staff to be inclusive in school culture.	2018-2023	School Team	\$0	NA	Support staff included in decision making and support of students Continue 3/2019
4. Continue to establish protocols among all adults to communicate positively with students (RAMP, and Leader In Me)	2018-2023	Lighthouse Team Counselors	\$0	NA	Documentation of communicating protocol to staff Continue 3/2019

Performance Goal Area:	Student Achievement*	Teacher/Administrator Qu	ıality* 🖂				
School Climate (Parent Involvement, Safe and Healthy Schools, etc.)* (* required)							
Priority							
•							
Gifted and Talented Requires	Gifted and Talented: Aca	demic Gifted and Talen	ted: Artistic				
Gifted and Talented: Social an	d Emotional		_				
1 Academic Goal and 1 Addition	onal Goal Gifted and	l Talented: Other					
PERFORMANCE GOAL: 5	Achieve and maintain a st	udent attendance rate of 95%	or higher.				
INTERIM PERFORMANCI	E GOAL: Maintain an ann	ual student attendance rate of	95% or higher.				
			· ·				

DATA SOURCE(s):	AVERAGE BASELINE	2017-18	2018–19	2019–20	2020–21	2021–22	2022–23
	(2016-17) 96.3	School Projected	95	95	95	95	95
180 th day Attendance Report		School Actual 96.59					
	(2016-17) 95	District Projected	95	95	95	95	95
180 th day Attendance Report		District Actual 95					

ACTION PLAN student attendar	EVALUATION				
ACTIVITY	TIMELINE (Start and End Dates)	PERSON RESPONSIBLE	ESTIMATED COST	FUNDING SOURCE	INDICATORS OF IMPLEMENTATION
1. Consistently monitor attendance trends	2018-2023	Attendance Clerk Admin Team	\$0	NA	Attendance reports Review of attendance policies Continue 3/2019
2. Establish protocol for personal (via email, phone calls) contact to absent students	2018-2023	Attendance Clerk Admin Team	\$0	NA	Documented contacts Continue 3/2019
3. Use data from GC Source, teacher/staff, and parent referrals to identify at- risk students	2018-2023	Attendance Clerk Admin Team	\$0	NA	Students are identified and appropriate supports are assigned Continue 3/2019
4. Use the Intervention Connection System to assign and monitor interventions for truant and chronically absent students.	2018-2023	Attendance Clerk Admin Team	\$0	NA	Intervention Connection System reports for truant and chronically absent students.

ACTION PLAN proactive attend	EVALUATION				
ACTIVITY	TIMELINE (Start and End Dates)	PERSON RESPONSIBLE	ESTIMATED COST	FUNDING SOURCE	INDICATORS OF IMPLEMENTATION
1. Promote attendance with students and parents as an important component of school success	2018-2023	School Team	\$0	NA	Teacher/school direct contact with parents. Continue 3/2019
2. Improve school-level interventions related to attendance	2018-2023	School Team	\$250.00	Local/ PTA	Parental participation in Interventions Continue 3/2019
3. More actively involve students in mapping their future education plans and identifying life goals and the steps to attain those goals	2018-2023	Admin Team Staff members	\$0	NA	Students setting goals and plans Continue 3/2019

Performance Goal Area: ☐ Student Achievement* ☐ Teacher/Administrator Quality* ☐							
School Climate (Parent Involvement, Safe and Healthy Schools, etc.)* (* required)							
Priority							
Gifted and Talented Requires Gifted and Talented: Academic Gifted and Talented: Artistic							
Gifted and Talented: Social and Emotional							
1 Academic Goal and 1 Additional Goal Gifted and Talented: Other							
PERFORMANCE GOAL: 6 The school will create and sustain an environment that supports mental							
and social/emotional health, as indicated by an annual decrease in the percent of elementary students							
who, on the AdvancED Climate and Culture Survey, report feeling afraid, lonely, or angry while they							
are at school.							
INTERIM PERFORMANCE GOAL: Meet annual targets below.							

DATA SOURCE(s):	AVERAGE BASELINE	2017-18	2018–19	2019–20	2020–21	2021–22	2022–23
AdvancED Culture & Climate Surveys	Afraid – 5% Lonely – 7% Angry – 5%	School Projected	Afraid ≤5 Lonely ≤7 Angry ≤5				
		School Actual Afraid – 5% Lonely – 7% Angry – 5%	Afraid ≤ Lonely ≤ Angry ≤				
AdvancED Culture & Climate Surveys	Afraid – 5% Lonely – 10% Angry – 8%	District Projected	Afraid ≤ 5 Lonely ≤ 9 Angry ≤ 7	Afraid ≤ 5 Lonely ≤ 9 Angry ≤ 7	Afraid ≤ 5 Lonely ≤ 8 Angry ≤ 6	Afraid ≤ 5 Lonely ≤ 8 Angry ≤ 6	Afraid ≤ 5 Lonely ≤ 7 Angry ≤ 5

	Afraid 5% Lonely 10% Angry 8%	_ Afraid ≤ Lonely ≤ Angry <	Afraid ≤ Lonely ≤ Angry ≤	Lonely ≤	Lonely ≤	Lonely ≤
--	-------------------------------	-----------------------------------	---------------------------------	-----------------	-----------------	-----------------

ACTION PLAN students' social-	EVALUATION				
ACTIVITY	TIMELINE (Start and End Dates)	PERSON RESPONSIBLE	ESTIMATED COST	FUNDING SOURCE	INDICATORS OF IMPLEMENTATION
1. Utilize collected data surrounding social-emotional needs through student surveys	2018-2023	Admin Team Counselors	\$0	NA	Survey data collected and analyzed Continue 3/2019
2. Implement the OnTrack process in WES, utilizing EWRS data and social-emotional survey results to match interventions to school-wide and student needs	2018-2023	OnTrack Team	\$0	NA	WES using OnTrack process Beginning Fall 2019
3. Continue to implement relationship-Building and leadership programs/ strategies (Leader in Me) at WES	2018-2023	All staff	\$15000.00	Local	Programs implemented with fidelity Continue 3/2019

ACTION PLAN FOR STRATEGY #1: Improve understanding of students' social-emotional needs.					EVALUATION
ACTIVITY	TIMELINE (Start and End Dates)	PERSON RESPONSIBLE	ESTIMATED COST	FUNDING SOURCE	INDICATORS OF IMPLEMENTATION
4. Develop and maintain a menu of support resources and provide to all guidance counselors and social workers	2018-2023	Counselors Mental Health Counselor	\$0	NA	Menu developed and distributed Continue 3/2019